# **HAPPEN**

Hawaiians, Asians, & Pacific Islanders Promoting an Empowerment Network

By: George DeGuzman



## Where Candidates Apply

Site	Count
Career.wa.gov	81,538
Indeed.com	12,884
Governmentjobs.com	8,311
Handshake	3,525
Google	2,462

# Recruiting Phases

Step 1	Applied	Referred	App-Ref Ratio
Screening Step	118,844	55,729	2:1
	,	,	
Step 2	Referred	Interviewed	Ref-Int Ratio
Refer Step	55,729	18,325	3:1
Step 3	Interviewed	Offered	Int-Off Ratio
Interview Step	18,325	4,646	4:1
Step 4	Offered	Hired	Acceptance Rate
Offer Step	4,646	4,250	91%
Refer-Hire Ratio	Referred	Hired	Ratio
HAPPEN	55,729	4,250	13:1

# Recruiting Phases

Step 1	Non-Select Rate
Screening Step	53%

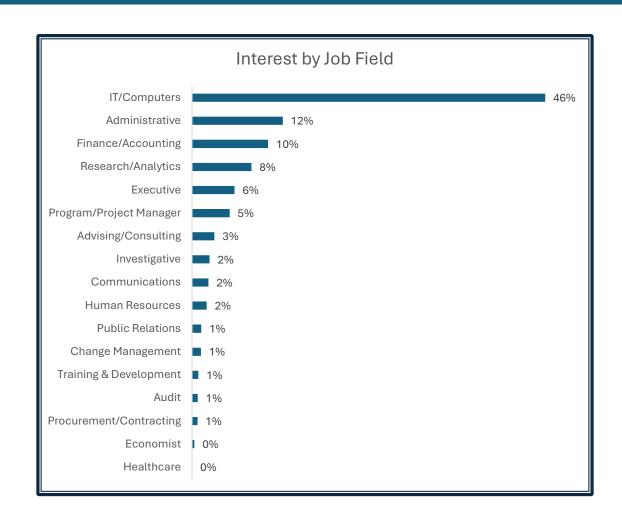
Step 2	Non-Select Rate
Refer Step	67%

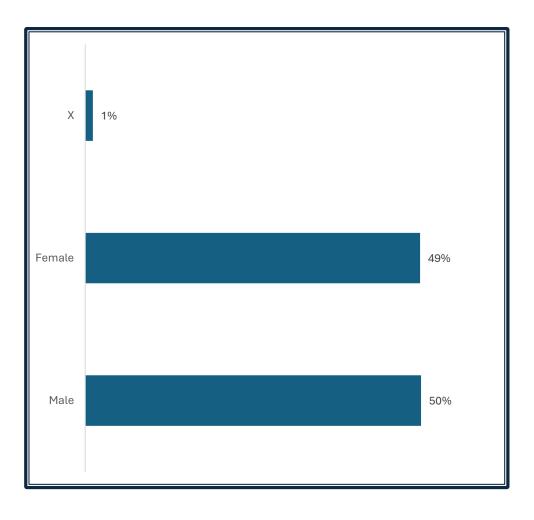
Step 3	Non-Select Rate
Interview Step	75%

			Acceptance Rate
Offer Step	4,646	4,250	91%

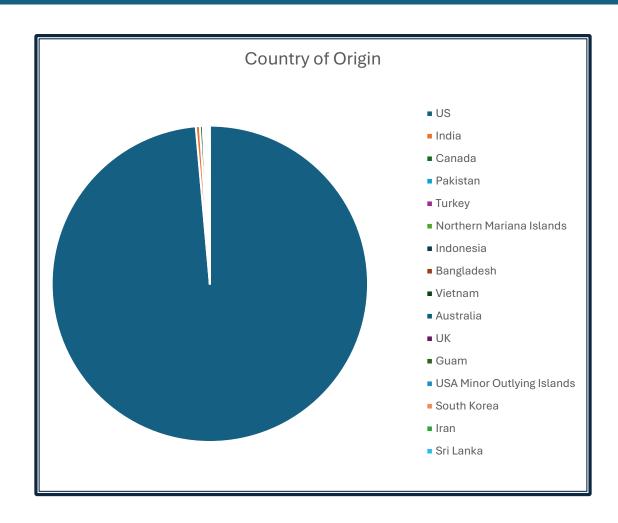
	Referred		Ratio
HAPPEN	55,729	4,250	13:1

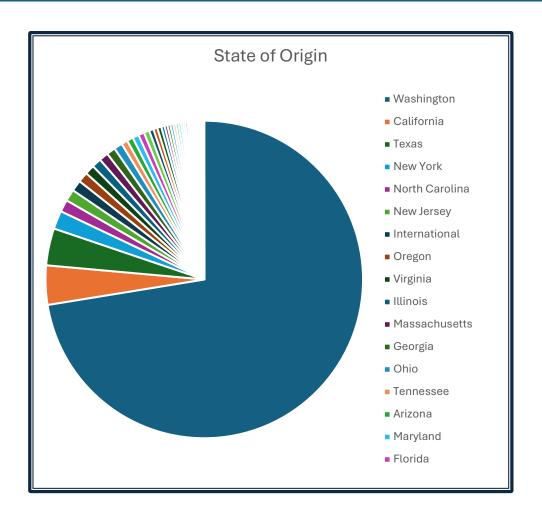
#### Application by Interest / Gender





### Application by Location





#### **Executive Order 24-04**

• **Purpose**: to advance a pro-equity anti-racism in employment opportunities.

• July 2025: removal of qualifications that may be biased to the position.

• **Dec 2025**: WA state agencies will replace academic requirements (unless required by law) with competencies.

#### Conclusion







#### GovernmentJobs Profile

7. What race, ethnicity, or culture do you consider yourself?			
$\circ$	American Indian or Alaska Native		
	Asian		
$\bigcirc$	Black or African American		
$\bigcirc$	Hispanic or Latino		
$\bigcirc$	Native Hawaiian or other Pacific Islander		
$\bigcirc$	Middle Eastern or North African		
$\bigcirc$	White		
$\bigcirc$	Two or more races		
8. If	f you considered yourself "Two or more races" in the above question, please select all that apply:		
	American Indian or Alaska Native		
	Asian		
	Black or African American		
	Hispanic or Latino		
	Middle Eastern or North African		
	Native Hawaiian or other Pacific Islander		
	White		